Fax: +974 444 19578

البنك التجاري للخدمات المالية (ذ.م.م.) ص.ب ٢٣٢٣، الدوحة، قطر هاتف: ٩٥٥٢ ع٩٧٤+ فاكس : ٩٧٧٨ إع84 ع٩٧٨+



July 17, 2022

GLOBAL MARKETS

Indices	Closing_	Cha	nge	Perforn	nance
illuices	Level	Value	(%)	MTD (%)	YTD (%
Global					
S&P 500	3,863.2	72.8	1.9	1.0	(18.9
Dow Jones Ind. Average	31,288.3	658.1	2.2	0.6	(13.9
Nasdaq 100	11,983.6	215.2	1.8	3.4	(26.6
FTSE 100	7,159.0	119.2	1.7	(0.1)	(3.1
DAX 30	12,864.7	345.1	2.8	0.4	(19.0
CAC 40	6,036.0	120.6	2.0	1.8	(15.6
BIST 100	2,382.4	(25.7)	(1.1)	(2.5)	28.3
Nikkei	26,788.5	145.1	0.5	3.3	(7.0
Hang Seng	20,297.7	(453.5)	(2.2)	(7.1)	(13.2
Shanghai Composite	3,228.1	(53.7)	(1.6)	(4.7)	(11.3
BSE Sensex	53,760.8	344.6	0.7	1.6	(7.7
GCC					
QE Index	11,867.8	(15.5)	(0.1)	(2.7)	2.1
Saudi Arabia (TASI)	11,163.0	(126.7)	(1.1)	(3.1)	(1.1
UAE (ADX)	9,250.0	6.0	0.1	(1.0)	9.0
UAE (DFM)	3,160.2	6.4	0.2	(1.3)	(1.1
Kuwait (KSE)	7,360.3	(34.8)	(0.5)	(0.7)	4.5
Oman (MSM)	4,141.2	26.6	0.6	0.5	0.3
Bahrain (BAX)	1,850.1	(22.2)	(1.2)	0.6	2.9
MSCI GCC	732.0	0.6	0.1	(2.3)	(1.1
Dow Jones Islamic	4,901.7	75.7	1.6	1.2	(24.1
Commodity					
Brent (USD/bbl)	101.2	2.1	2.1	(11.9)	30.1
WTI (USD/bbl)	97.6	1.8	1.9	(7.7)	29.8
Natural Gas (USD/mmBTU)	7.0	0.4	6.3	29.4	88.3
Gold Spot (USD/t oz.)	1,702.4	(2.1)	(0.1)	(5.6)	(6.8
Copper (USD/lb)	3.2	0.0	0.7	(12.9)	(27.4

QATAR MARKET OVERVIEW

Source: Refinitiv Eikon

ESTITHMAR HLD

GCC Fundamentals	P/E (x)	P/B (x)	Dividend Yield (%)	Value Traded (USD mn)
Qatar All Share	14.1	1.4	3.7	103.9
DSM 20	14.1	1.5	3.8	96.3
Saudi Arabia (TASI)	18.5	2.6	3.0	1,132.7
UAE (ADX)	20.0	2.5	2.1	359.4
UAE (DFM)	13.1	1.1	0.0	58.2
Kuwait (KSE)	12.5	1.6	2.9	183.3
Oman (MSM)	11.2	0.8	5.1	2.5
Bahrain (BAX)	7.1	1.0	4.5	0.8

•							
Qatar Trading Activity	Close	1D Ch	ange	Perform	nance	Vol.	P/E
	Price	Value	(%)	YTD (%)	YoY (%)	('000)	TTM
Top Gainers							
QA ISLAMIC BK	23.0	0.8	3.7	25.5	35.1	1,161.9	15.7
QA GAS TRANSPO	3.9	0.1	2.6	18.2	29.4	4,072.0	15.3
UNITED DVLPMNT	1.4	0.0	2.3	(9.3)	(5.6)	1,277.1	13.8
QNB	19.0	0.3	1.4	(5.9)	6.7	3,177.7	14.1
VODAFONE QATAR	1.6	0.0	1.3	(4.6)	0.3	1,502.6	18.2
Top Losers							
QA CINEMA & FI	3.3	(0.3)	(9.4)	(6.6)	(13.9)	1.0	78.6
NAT LEASING CO	0.8	(0.1)	(8.7)	(14.8)	(29.9)	3,285.0	NA
GULF INTR SERV	1.7	(0.2)	(8.3)	0.8	17.4	19,503.1	22.5
EZDAN HOLIDING	1.0	(0.1)	(5.2)	(29.1)	(41.3)	6,206.1	NA

(0.1) (5.0)

29.8

48.1

7,316.4

49.4

Source: Refinitiv Eikon; Note: Prices are in local currency.

1.6

MARKET COMMENTARY

Global

Wall Street's main indices rose as encouraging retail sales data allayed fears of an economic slowdown. The DJIA rose 2.2% while the S&P 500 gained 1.9%, the Nasdaq 100 added 1.8%.

Following 2-day decline as investors struggled with shifting expectations of US interest rate hikes, automakers and retail firms led a recovery in European markets on Friday. The continent-wide STOXX 600 index ended 1.8% higher after falling 2.6% in the last 2 sessions.

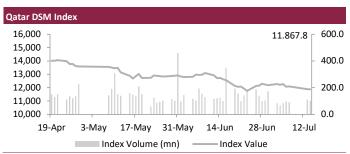
In Asia, Japan's Nikkei index ended 0.5% higher for the third straight session on Friday in subdued trade after moving sideways for most of the session. China's stock market dragged by property developers and financial firms, following homebuyers' threats to stop mortgage payments on unfinished apartments despite Beijing's assurance to solve the crisis.

GCC

Saudi Arabia's benchmark index dropped 1.1%, hitting its lowest since late-December, dragged down by a 1% fall in Retal Urban Development Company. Stock markets in UAE ended higher on Friday, as oil prices firmed following reports that US was not expecting Saudi Arabia to immediately boost oil production. Dubai's index rose 0.2%, supported by a 0.5% gain in Dubai Islamic Bank. Abu Dhabi index edged 0.1% higher, with Abu Dhabi National Oil Co for Distribution rising 1.2% and National Marine Dredging jumped 1.9%.

Qatar

The Qatari benchmark index lost 0.1% hit by 9.4% in Qatar Cinema & Film Distributing. Qatar Islamic Bank rising 3.7%. Out of the 44 traded stocks, 11 advanced and 31 declined and 2 remained unchanged. Total traded volume in the market was lower than the previous trading session. The Transportation Index advanced 1.4% and Banks & Financial Services index increased by 1% while Industrials Index lower by 2.8%.



Source: Refinitiv Eikon

QE Sector Indices	Closing Level	1D Change (%)
Banks & Financial Services	5,040.6	1.0
Consumer Goods & Services	8,079.0	0.0
Industrials	4,197.4	(2.8)
Insurance	2,606.2	(0.7)
Real Estate	1,731.1	(0.5)
Telecoms	1,173.4	(0.0)
Transportation	4,236.9	1.4

Qatar Trading Summary	Buy (%)	Sell (%)
Qatari Individuals	28.5	27.0
Qatari Institutions	9.9	25.4
Qatari – Total	38.4	52.4
Foreign Individuals	16.6	15.0
Foreign Institutions	45.0	32.6
Foreign – Total	61.6	47.6

Source: Qatar Exchange

Tel: +974 4449 5522 Fax: +974 444 19578 **البنك التجاري للخدمات المالية (ذ.م.م.)** ص.ب ٢٣٣٣، الدوحة، قطر هاتف: ٩٧٢٢ ع٩٧٤ + فاكس: ٩٧٧٨ ع٩٤٤ ع٩٧٨+



July 17, 2022

GLOBAL NEWS

- The number of Americans filing new unemployment claims increased for the 2nd week in a row last week, indicating some cooling in the labour market amid tighter monetary policy and financial conditions. For the week ending July 9, initial claims for state unemployment benefits increased by 9,000 to a seasonally adjusted 244,000. (Source: Reuters)
- Twitter Inc was down for thousands of users worldwide, the company's first outage since February. In the US, there were over 27,000 reports of people having problems with Twitter. (Source: Reuters)
- This year, Japan ranked 116th out of 146 countries in the gender gap rankings, trailing both the East Asia and Pacific group and the Group of Seven major economies, according to a Swiss-based think tank. (Source: Mainichi)
- Panasonic Corp. of Japan chose Kansas as the site for a multibilliondollar mega-factory to produce EV batteries for Tesla and other automakers. (Source: Mainichi)
- China's exports are expected to maintain stable growth during the second half of the year as trade activity continues to vitalize, providing stronger support to overall economic expansion, according to trade experts and economists. (Source: China Daily)
- China will introduce stronger policy steps to keep payrolls stable and boost job creation in an effort to stabilize overall employment, according to a decision made at the State Council's Executive Meeting. (Source: China Daily)
- The US House of Representatives approved legislation that would create a new hurdle for President Joe Biden's plan to sell F-16 fighter jets to Turkey. (Source: Daily Sabah)

GCC NEWS

- Azizi Developments has announced that it has contracted Athens Technical Services to supply and install Tarkett vinyl flooring for the gyms at its masterplanned waterfront community project. (Source: Zawya)
- A new system that allows tenants in Dubai to pay rent via direct debit went into effect. The system allows tenants to avoid submitting postdated rental cheques to their real estate companies. (Source: Zawya)
- Dubai's Emirates airline said it was planning to operate as scheduled to and from London's Heathrow airport, with no plans to cut capacity after the airport threatened legal action if capacity is not cut. (Source: Zawya)
- The Department of Planning and Development, Trakhees, the regulatory arm of Ports, Customs and Free Zone Corporation in Dubai, has awarded green building certificate to 32 projects completed in 2022 which are located in its Special Development Zones. (Source: Trade Arabia)
- Cybersecurity spending for the energy industry will reach USD 10bn by 2025 spurred by rapid digitalization of the sector, says GlobalData. (Source: Trade Arabia)
- Abu Dhabi Commercial Bank has announced that it has joined the Arab Monetary Fund's Buna system to provide its customers with an enhanced regional cross-border payments system, in line with the bank's digital transformation strategy. (Source: Zawya)
- ▶ The Abu Dhabi Fund for Development and the Abu Dhabi Exports Office will provide financing to Bahrain's Electricity and Water Authority for a water supply network project worth AED 337.9mn (USD 91.9mn). According to the signed agreements, ADFD will lend AED 150.6mn, while ADEX has committed AED 187.32mn. (Source: Abc-Bahrain)

- ▶ The annual consumer inflation rate in Saudi Arabia increased to 2.3%, up from 2.2% in May. The slight increase in the inflation rate was primarily due to an increase in food and beverage prices. This category's growth rate reached 4.4%. (Source: Arab News)
- Saudi-based East Pipes Integrated Company for Industry has announced that it has been awarded a contract worth SAR 324mn (USD 86.2mn) by Saline Water Conversion Corporation to supply steel pipes for one of the kingdom's key water transmission projects. (Source: Trade Arabia)
- Saipem and Saudi construction company Nasser S. Al Hajri Corporation have signed a deal with Saudi Aramco to set up a new entity in the kingdom to execute onshore EPC project in Saudi Arabia, maximizing the use of local resources. (Source: Zawya)
- Saudi Naval Base in Jubail prepares tender for infrastructure buildup. The USACE's Transatlantic Middle East District has already invited contractors to submit information by July 19. (Source: Arab News)
- By the end of April 2022, the number of passengers entering the Sultanate of Oman through various airports in the country will have increased by 100%. During the same time, the number of passengers departing from Oman increased by 69%. (Source: Zawya)
- Oman Investment Authority says it has green-lighted an exit plan submitted by wholly-owned energy and petrochemicals subsidiary OQ Group envisioning divestments totalling between OMR 1.5bn and OMR 2bn. (Source: Oman Observer)
- Omani SMEs saw revenues earned through the In-Country Value programme grow by around 14% of total spending last year, according to the Ministry of Energy and Minerals. (Source: Oman Observer)
- The Ministry of Agriculture, Fisheries and Water Resources has indicated that the number of private veterinary clinics licensed to provide artificial insemination services for the livestock sector in the Sultanate of Oman has climbed to 21 as of end-2021. (Source: Oman Observer)
- Bank Muscat has announced its preliminary unaudited results for the 6M-22. The Bank posted a net profit of OMR 99.26mn for the period compared to OMR 94.65mn reported in 6M-21, an increase of 4.9%. (Source: Oman Observer)
- USD 2bn Bahrain Metro Phase I bid evaluation will be completed by the end of July. Phase 1 of the Bahrain government's ambitious plans to build a 109 km rail-based urban transit network consisting of an elevated corridor with 2 lines totaling 28.6 km in length, 20 stations, and 2 interchanges. (Source: Zawya)
- Gulf Air has announced the launch of its Flight Pass system in partnership with Option Town. This new product will allow our passengers to purchase flights in bulk. (Source: Abc-Bahrain)
- The delay in the implementation of infrastructure projects in a number of industrial areas hinders and impedes the acceleration of the launch of industrial projects in those areas, reports Annahar daily. (Source: Arab Times)

QATAR NEWS

- Qatar's hospitality sector is witnessing a strong rebound with hotels across segments seeing an increase in occupancy rates. Among the hotels, two and one star hotels surged to 93% in May against 50% YoY, according to the PSA data. (Source: The Peninsula)
- FIFA World Cup will enhance Qatar's position on world sports map.
 Türkiye is cooperating with Qatar in contributing to the success of the
 2022 FIFA World Cup. (Source: The Peninsula)
 - Qatar Airways, Etihad, Emirates among world's 20 best airlines for 2022. Qatar Airways bagged the top spot for the second year in a row, with Etihad Airways and Emirates landing the third and 16th position. (Source: Zawya)

البنك التجاري للخدمات المالية (ذ.م.م.) ص.ب ٣٢٣٢، الدوحة، قطر هاتف: ۲۱۵۵ ۹333 3۷۴+ فاكس: ٨٧٥١١ عععة ع٧٤+



July 17, 2022

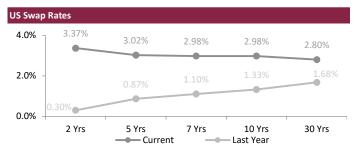
FX RATES

Currencies	Value	Cu	ırrencies
EUR/USD	1.0117		USD/QAR
USD/JPY	138.5300		EUR/QAR
GBP/USD	1.1882		JPY/QAR
USD/CHF	0.9761		GBP/QAR
USD/CAD	1.3030		CHF/QAR
AUD/USD	0.6792		CAD/QAR
NZD/USD	0.6159		AUD/QAR
USD/INR	79.2600		INR/QAR
USD/TRY	17.3950		TRY/QAR
USD/ZAR	17.0634		ZAR/QAR
USD/BRL	5.4082		BRL/QAR

INTERBANK OFFERING & US SWAP RATES

Duration	Overnight	1 Week	1 Month	3 Month	1 Year
LIBOR	1.57	0.08	2.12	2.74	3.90
EURIBOR	(0.65)	(0.57)	(0.32)	0.07	1.06
QAIBOR	2.25	2.25	2.35	2.45	2.75
SAIBOR	1.90	1.89	1.83	2.83	3.60
EIBOR	1.59	1.69	2.09	2.22	3.49
BMIBOR	2.33	2.57	3.32	3.71	4.85
KIBOR	1.06	1.56	1.81	2.13	2.75

Source: Refinitiv Eikon



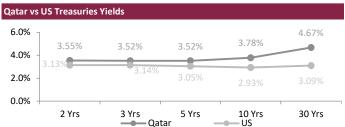
Source: Refinitiv Eikon

FX Commentary

The USD edged lower on Friday as investors evaluated how high the Federal Reserve is likely to raise interest rates by when it meets later this month and as investors took profits after a strong rally that sent the greenback to a two-decade high on Thursday. The US Dollar fell 0.5% at 107.98.

Other data showed that manufacturing production slumped for a second straight month in June and US consumers tempered their inflation expectations in July. The EUR/USD jumped 0.7% to 1.0087. The GBP/USD went up 0.3% at 1.1852. The USD/JPY traded down 0.3% at 138.53. The USD/CNY went up 0.03% at 6.7565 as the weak data raised doubts about this year's economic growth target. The USD/CAD traded 0.7% lower at 1.3030. The AUD/USD went up 0.7% at 0.6792. The NZD/USD traded up 0.5% at 0.6159.

SOVEREIGN YIELD CURVES & CDS SPREAD



Source: Refinitiv Eikon, Investing.com

5 Years CDS	Spread	6M Change
US	19.9	8.2
UK	18.1	7.6
Germany	18.0	8.9
France	27.5	7.5
Italy	156.7	68.1
Greece	180.7	70.8
Russia	12,840.2	12,650.8
Japan	32.1	14.6

5 Years CDS	Spread	6M Change
Turkey	906.0	353.3
Brazil	325.5	105.0
Egypt	1,303.0	724.8
Abu Dhabi	71.1	23.6
Bahrain	342.3	46.0
Dubai	141.7	49.6
Qatar	73.1	24.6
Saudi Arabia	77.1	24.6

Source: Refinitiv Eikon, worldgovernmentbonds.com

GCC COMPANY RESULTS						
Company Name	Revenues (mn)	YoY (%)	QoQ (%)	Net Profit (mn)	YoY (%)	QoQ (%)
Omani Qatari Telecom	64.4	3.7	-0.5	NA	NA	NA
SMN Power Holding	21.4	-4.8	70.1	3.1	-11.7	126.5
Oman Arab Bank	NA	NA	NA	3.5	-51.1	0.6
Gulf International Chemicals	0.5	29.1	-0.9	NA	NA	NA
Al Jazeera Steel Products Co	41.8	15.8	2.7	NA	NA	NA
HSBC Bank Oman	NA	NA	NA	9.4	62.9	74.2
Barka Water and Power Co	3.0	-64.9	-31.7	NA	NA	NA
Construction Materials Ind & Co	0.8	-25.9	-13.2	NA	NA	NA
Ahli Bank	NA	NA	NA	8.3	18.7	9.9
National Biscuit Industries	3.0	85.8	-12.1	0.0	NA	NA
Al Jazeira Services Co	2.0	9.1	5.8	0.7	3.7	-19.9
Al Maha Petroleum Products	123.3	37.0	23.4	1.7	188.6	86.6
Ekttitab Holding Company	0.0	-87.6	-56.6	0.0	NA	NA
Voltamp Energy	10.5	93.8	66.0	NA	NA	NA

Source: Refinitiv Eikon; Note: All figures are in local currency

البنك التجاري للخدمات المالية (ذ.م.م.) ص.ب ٢٣٣٣، الدوحة، قطر هاتف: ٩٧١٢ ع٩٧٤ ع٩٧٠ فاكس: ٩٧٧٤ ٤٣٤٤ ع٩٧٨+



July 17, 2022

QSE MAIN FINANCIAL INDICATORS (as on 14th July 2022)

Company	Dividend Yield	P/B Ratio	P/E Ratio	EPS	BV/Share	Stock Price	Company
Company	(%)	(x)	(x)	(QR)	(QR)	(QR)	Company
QNB	2.90	1.73	14.08	1.32	10.71	18.99	QNB
Qatar Islamic Bank	2.50	2.23	15.69	1.42	10.47	23.00	المصرف
Comm. Bank of Qatar	2.46	1.11	12.31	0.50	5.95	6.51	التجاري
Doha Bank	3.13	0.53	10.26	0.23	4.60	2.40	بنك الدوحة
Ahli Bank	3.60	1.36	14.64	0.27	2.89	3.97	الاهلي
Intl. Islamic Bank	3.41	2.00	18.30	0.59	5.75	10.99	الدولي
Rayan	4.39	1.16	17.60	0.22	3.20	3.87	الريان
Qatar First Bank (QFC)	0.00	1.35	6.13	0.20	0.72	1.14	الأول QFC
National Leasing	0.00	0.60	1001.25	-0.04	1.35	0.80	الاجارة
Dlala	0.00	1.09	10.41	0.07	1.74	1.38	دلالة
Qatar Oman	1.42	0.77	87.86	0.02	0.93	0.70	قطروعمان
Inma	0.98	1.94	25.73	0.11	2.57	5.10	إنماء
Banks & Financial Services	2.98	1.58	14.63	0.72	4.93		البنوك والخدمات المالية
Zad Holding Company	3.54	2.97	25.17	0.69	5.56	17.50	زاد
Qatar German Co. Med	0.00	4.78	128.68	0.01	0.28	1.37	الطبية
Salam International	0.00	0.58	17.04	0.05	1.36	0.79	السلام
Medicare	3.63	1.95	26.01	0.28	3.66	6.88	بلدنا
Cinema	1.81	1.47	78.61	0.03	2.24	3.32	الرعاية
Qatar Fuel	4.50	1.92	17.07	0.98	9.09	16.89	السينما
Widam	0.00	1.90	0.00	-0.37	1.54	2.75	قطر للوقود
Mannai Corp.	3.95	1.59	13.52	0.61	4.81	7.60	ودام
Al Meera	5.19	2.39	18.21	0.98	7.75	17.33	مجمع المناعي
Baladna	3.47	1.26	25.07	0.07	1.19	1.53	الميرة
Consumer Goods & Services	4.14	1.80	19.06	0.34	3.50		الخدمات والسلع الاستهلاكية
Ind. Manf. Co.	3.41	0.96	11.08	0.29	3.57	3.52	قامكو
National Cement Co.	6.31	1.05	13.42	0.34	4.67	4.75	التحويلية
Industries Qatar	6.81	2.46	9.53	1.34	6.53	14.69	الاسمنت
The Investors	0.00	1.53	49.41	0.03	1.03	1.60	صناعات قطر
Electricity & Water	4.48	1.53	13.23	1.33	10.74	17.86	المستثمرين
Aamal	4.67	0.89	21.70	0.05	1.25	1.07	کهرباء وماء
Gulf International	0.00	0.97	22.48	0.03	1.75	1.73	أعمال
Mesaieed	4.28	2.00	16.77	0.15	1.36	2.57	الخليج الدولية
Investment Holding	0.00	1.53	49.41	0.03	1.03	1.60	مسيعيد
QAMCO	5.45	1.33	8.62	0.15	1.14	1.47	استثمار القابضة
Industrials	5.55	1.76	11.25	0.36	2.58		الصناعات
Qatar Insurance	4.17	0.74	13.99	0.16	3.40	2.40	قطر
Doha Insurance	5.88	0.86	12.31	0.15	2.38	2.04	الدوحة
General Insurance	0.00	0.33	16.54	0.11	5.86	1.99	كيو إل إم
Alkhaleej Takaful	2.47	1.46	20.01	0.16	2.07	3.04	العامة
Islamic Insurance	4.81	2.77	14.14	0.57	2.83	8.32	الخليج التكافلي
QLM	4.15	3.43	17.16	0.30	1.77	5.30	الاسلامية
Insurance	3.77	0.74	14.54	0.20	3.02		التأمين
United Dev. Company	3.94	0.45	13.75	0.09	3.11	1.40	المتحدة للتنمية
Barwa	5.16	0.65	11.44	0.29	5.36	3.39	بروة
Ezdan Holding	0.00	0.76	374.41	0.00	1.22	0.95	إزدان القابضة
Mazaya	0.00	0.89	0.00	-0.21	0.85	0.76	ء۔ مزایا
Real Estate	3.94	0.57	13.76	0.04	1.86		العقارات
Ooredoo	3.82	1.08	49.03	0.01	6.63	7.85	Ooredoo
Vodafone Qatar	3.77	1.51	18.23	0.08	1.09	1.59	فودافون قطر
Telecoms	3.81	1.25	33.44	0.19	3.47		الاتصالات
Qatar Navigation	3.41	0.65	12.69	0.64	12.96	8.80	الملاحة
Gulf warehousing Co	2.46	1.15	10.44	0.38	3.53	4.07	مخازن
Nakilat	3.08	2.31	15.27	0.24	1.58	3.90	ناقلات
Transportation	3.18	1.19	13.87	0.32	3.52		النقل

Source: Refinitiv Eikon; Note: The above-mentioned indicators were calculated according to the latest reliable financial data.

DISCLAIMER

It is understood that any opinions expressed by Commercial Bank Financial Services or its affiliates as to the commentary, market information, and future direction of prices of specific securities reflects the views of the individual analyst who issued them, and not necessarily represent the views of Commercial Bank Financial Services or its affiliates in any way. In no event shall CBFS or its affiliates have any liability for any direct or indirect losses incurred in connection with any decision made, action or inaction taken by any party in reliance upon the information provided in this materials or for any delays, inaccuracies, errors in, or omissions of the said information.



Contact: Commercial Bank Financial Services Dealing Room +974 - 44495050 www.cbfin.ga